

Proudly Distributed By

ZA4-Series, Modular Air Hydraulic Pumps



Tough Dependable Innovative A 55 **B**

Shown: ZA4208MX, ZA4420MX



- ATEX 95 certified for use in potentially explosive atmospheres
- Features Z-Class high efficiency pump design, higher oil • flow and bypass pressure
- Two-speed operation reduces cycle time for improved productivity
- User adjustable relief valve built-in on manual valves. Oil ports on valves are 3/8" NPTF
- · Optional heat exchanger warms exhaust air to prevent freezing and cools the oil
- Full sight oil level glass on 10, 20 and 40 litres reservoirs, oil level indicators on 4 and 6,6 litres reservoirs.





Hoses

Enerpac offers a complete line of high quality hydraulic hoses. To ensure the integrity of your system, specify only genuine Enerpac hydraulic hoses. 122 Page:

263

273

Used with Cylinder	Usable Oil Capacity	Manual Valve ¹⁾ Model Number	Valve Function	Model Number	Output Flow Rate ²⁾				Relief Valve Adjustment Range	Maximum Air Con- sumption ³⁾	
	(litres)				7 bar	50 bar	350 bar	700 bar	(bar)	(l/min)	
-	4,0	-	-	ZA4004NX	14,0	11,0	1,8	1,3	-	2840	
Single- acting	4,0	VM32	Advance / Retract	ZA4204MX	14,0	11,0	1,8	1,3	70 - 700	2840	
	6,6	VM33	Advance / Hold /Retract	ZA4308MX	14,0	11,0	1,8	1,3	70 - 700	2840	
	10,0	VM33L	Advance / Hold /Retract	ZA4610MX	14,0	11,0	1,8	1,3	70 - 700	2840	
Double- acting	4,0	VM43	Advance / Hold /Retract	ZA4404MX	14,0	11,0	1,8	1,3	70 - 700	2840	
	6,6	VM43	Advance / Hold /Retract	ZA4408MX	14,0	11,0	1,8	1,3	70 - 700	2840	
	10,0	VM43L	Advance / Hold /Retract	ZA4810MX	14,0	11,0	1,8	1,3	70 - 700	2840	1
	20,0	VM43	Advance / Hold /Retract	ZA4420MX	14,0	11,0	1,8	1,3	70 - 700	2840	
	40,0	VM43	Advance / Hold /Retract	ZA4440MX	14,0	11,0	1,8	1,3	70 - 700	2840	

See pages 116-117 for hydraulic symbols of these valves. Actual oil flow will vary with air supply.

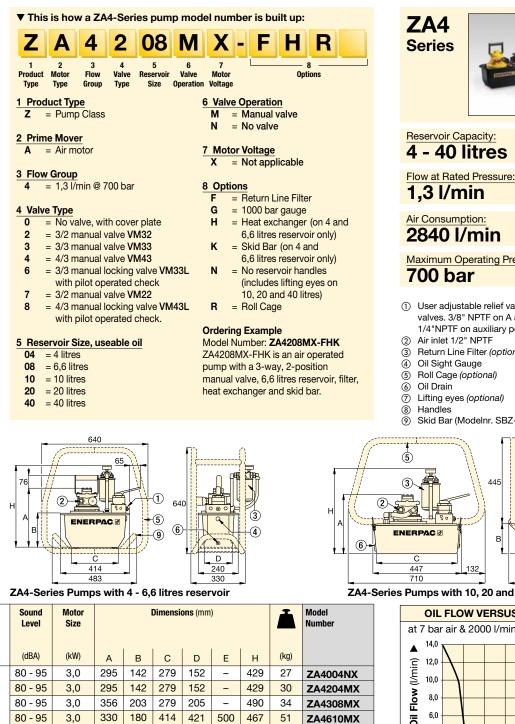
3) Dynamic air pressure range: 4 - 7 bar.

110



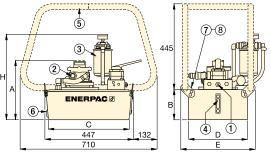
Proudly Distributed By

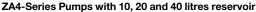
Modulair Air Hydraulic Pumps

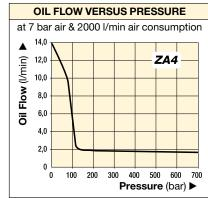


Air Consumption: 2840 l/min Maximum Operating Pressure: 700 bar ① User adjustable relief valve on all manual valves. 3/8" NPTF on A and B ports; 1/4"NPTF on auxiliary ports. Air inlet 1/2" NPTF 3 Return Line Filter (optional) Oil Sight Gauge Roll Cage (optional) Oil Drain

- Lifting eyes (optional)
- Handles
- Skid Bar (Modelnr. SBZ-4) (optional)







ENERPAC 2 111

Ph: +61 8 9456 1300

	Level	Size	Dimensions (mm)							Number
	(dBA)	(kW)	A	В	с	D	E	н	(kg)	
	80 - 95	3,0	295	142	279	152	-	429	27	ZA4004NX
	80 - 95	3,0	295	142	279	152	-	429	30	ZA4204MX
	80 - 95	3,0	356	203	279	205	-	490	34	ZA4308MX
	80 - 95	3,0	330	180	414	421	500	467	51	ZA4610MX
	80 - 95	3,0	295	142	279	152	-	429	31	ZA4404MX
	80 - 95	3,0	356	203	279	205	-	490	35	ZA4408MX
	80 - 95	3,0	305	155	419	305	384	442	40	ZA4810MX
	80 - 95	3,0	330	180	414	421	500	467	52	ZA4420MX
	80 - 95	3,0	419	269	399	505	584	556	75	ZA4440MX

www.enerpac.com