



#### **RLT-Series, Low-Height Telescopic Cylinders**



▼ RLT-Series, Low-Height Telescopic Cylinder



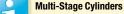
- Single-acting, load-return
- Nitrocarburized surface treatment inside and out provides corrosion protection
- . For use in confined spaces: machinery positioning, tool fastening
- Mounting bolt holes for easy fixing
- Up to 3% side-load of maximum capacity
- Design safety factor complies with ASME B30.1 & EN1494
- . CR-400 coupler for compatibility with standard product
- . High-Alloy steel for maximum strength.

## For longer cylinder strokes in confined spaces

RLT-Series, Low-Height Telescopic Cylinders

Enerpac compact, low-height telescopic cylinders are available with two or three pistons, and can lift loads up to 40 mm in a single movement.

Nitrocarburization surface treatment for improved wear resistance and corrosion protection for increased safety and longer service life in harsh conditions.. The longer stroke length of telescopic cylinders will save you time and simplify projects by moving a load a greater distance and eliminating the use of temporary cribbing.



**1st Stage**: maximum load capacity at lower stroke.

**2nd Stage**: extended stroke with lower capacity than the 1st stage.

**Final Stage**: maximum stroke extension with lowest capacity.



Cylinder Capacity at Maximum Stroke ton (kN)	Maximum Stroke (mm)	Model Number	Collapsed Height A (mm)	Extended Height B (mm)	Oil Capacity (cm³)	
<b>4,4</b> (43)	17	RLT-40	45,0	62,0	21	
<b>4,4</b> (43)	23	RLT-41	54,0	77,0	51	
<b>11,4</b> (111)	18	RLT-110	54,5	72,5	48	
<b>11,4</b> (111)	40	RLT-111	89,0	129,0	241	
<b>23,7</b> (232)	27	RLT-230	75,0	102,0	150	
<b>23,7</b> (232)	32	RLT-231	96,0	128,0	303	
<b>31,5</b> (309)	29	RLT-311	89,0	118,0	224	
<b>50,6</b> (496)	26	RLT-501	96,0	122,0	283	
<b>74,1</b> (727)	26	RLT-741	114,0	140,0	426	



#### **Low-Height Telescopic Cylinders, Single-Acting**



#### Assisted-return Pumps with Venturi Valve Technology

To improve productivity and plunger retraction,

Enerpac offers valve configurations designed to accelerate your cylinder retraction speeds, ZU4 and ZE-Series pumps feature **Venturi Valve Technology** to facilitate the faster return of single-acting load and spring-return

cylinders. See enerpac.com for details.



### 4-way Manifold assembly complete with gauges

Offering ease of portability and convenience with an ergonomic robust design,

ready for use. Enerpac's CR400 female couplers on all ports allow the manifold to be quickly connected to up to 4 cylinders. Glycerine filled, 700 bar gauges allow operators to work safely. All protected by the robust protection frame.

	Model Number
4x Single-acting	AMGC41
4x Double-acting	AMGC42

#### RLT Series





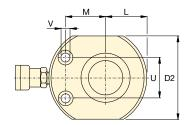
Capacity: **4,4 - 74,1 ton** 

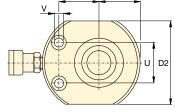
Stroke:

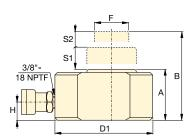
17 - 40 mm

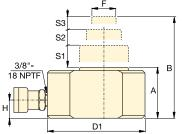
Maximum Operating Pressure:

700 bar









#### Hoses

Enerpac offers a complete line of high quality hydraulic hoses. To ensure the integrity of your system, specify only Enerpac

hydraulic hoses.

RLT-Cylinders Mounting Hole Dimensions (mm)									
Model Number	Bolt Distance U	Hole Diameter V	Counter Bore Diameter	Counter Bore Depth					
RLT-40	37	6,5	11	7					
RLT-41	50	9,0	14	9					
RLT-110	50	9,0	14	9					
RLT-111	76	13,0	20	13					
RLT-230	67	13,0	20	13					
RLT-231	76	6,5	11	7					
RLT-311	76	13,0	20	13					
RLT-501	76	6,5	11	7					
RLT-741	117	9,0	14	9					

1st Stage		2nd Stage		3rd Stage		Outside Diameter	Plunger Diameter	Bottom to Advance	Plunger to Base	Plunger to Mounting	Ā	Model Number
Capacity ton (kN)	Stroke S1 (mm)	Capacity ton (kN)	Stroke S2 (mm)	Capacity ton (kN)	Stroke S3 (mm)	D1 x D2 (mm)	F (mm)	Port H (mm)	L (mm)	Hole M (mm)	(kg)	Number
 <b>11,4</b> (111)	11	<b>4,4</b> (43)	6	-	_	83 x 56	25	20	29,0	33	1,8	RLT-40
<b>23,7</b> (232)	11	<b>11,4</b> (111)	7	<b>4,4</b> (43)	5	102 x 80	25	20	41,0	39	3,1	RLT-41
<b>23,7</b> (232)	11	<b>11,4</b> (111)	7	-	_	102 x 80	38	20	41,0	39	3,0	RLT-110
<b>74,1</b> (727)	16	<b>31,5</b> (309)	13	<b>11,4</b> (111)	11	165 x 140	38	25	70,5	66	13,1	RLT-111
<b>50,6</b> (496)	16	<b>23,7</b> (232)	11	-	_	140 x 114	57	20	58,0	56	7,6	RLT-230
<b>94,7</b> (929)	16	<b>50,6</b> (496)	10	<b>23,7</b> (232)	6	178 x 162	57	29	89,0	70	17,3	RLT-231
<b>74,1</b> (727)	16	<b>31,5</b> (309)	13	-	-	165 x 140	60	25	70,5	66	13,0	RLT-311
94,7 (929)	16	<b>50,6</b> (496)	10	-	-	178 x 162	78	29	89,0	70	17,3	RLT-501
 <b>143,5</b> (1407)	16	<b>74,1</b> (727)	10	-	_	216 x 196	95	35	108,0	78	30,4	RLT-741

www.enerpac.com

ENERPAC. 🗗

#### **Proudly Distributed By**





# HYDRAULIC PUMPS

Enerpac hydraulic pumps are available in over 1000 different configurations. Whatever your application needs are for speed, control, intermittent or heavy-duty, Enerpac has the right solution for you. Featuring Hand, Battery, Electric, Air and Gasoline-powered models, Enerpac offers the most comprehensive pump line available.



P-Series, Hand Pumps



XC-Series, Battery-Powered Pumps



XA-Series, Air Driven Pumps



ZC-Series, Battery-Powered Pumps



**ZU4-Series, Portable Electric Pumps** 



ZE-Series, Electric Pumps

 $\bf 9618GB \ @$  Enerpac 11-2018. Subject to change without notice.

www.enerpac.com

