HPS3000 High Pressure Triplex Pump



HPS3000 with optional SAE engine adaptor

Uprated performance

Maximum Flowrate	484 Ipm at 250 bar (106.4 igpm / 128.2 usgpm at 3,625 psi)
Maximum Pressure	1400 bar at 85 lpm (20,300 psi at 18.6 igpm / 22.5 usgpm)
Maximum Power	225 kW (300hp)

See overleaf for performance options


A robust design, the HPS3000 has a specification producing a heavy duty capability for dealing with the more difficult problems in industry and shares critical components with the higher rated HPS5000 pump.

The close coupled, gear driven power end has pressure lubrication, filtration and oil cooling. An SAE 1 adaptor housing is available enabling the pump to be flange mounted to a diesel engine flywheel housing or electric motor ensuring extremely compact, perfectly

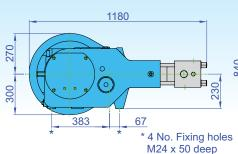
aligned installations and enclosing all moving parts.

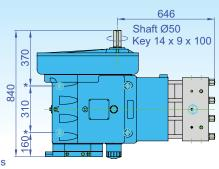
For maximum hydraulic efficiency, the in-line valve arrangement is designed to minimise the unswept volume and prevents the adverse effects of cyclic stress within the head block, while allowing all working components to be easily removed on site for service.

This improved design is capable of high pressure to high volume with outstanding seal, plunger and valve life.



• Approx weight - 680 kg (with gearbox)







Features

- 431 stainless steel pump head
- Solid ceramic plungers & self adjusting seals
- Interchangeable plunger kits
- Hardened, alloy steel crankshaft with heavy duty steel backed white metal main bearings, supported between each connecting rod
- SG iron crankcase with pressure lubrication, filtration and oil cooling
- Forged connecting rods with low friction, shell type big end bearings and lead bronze lined small end bushes
- Gear driven, eliminating the need for belt drive
- Safety relief valve
- Pressure gauge

Build Options

- 316 stainless/Duplex steel pump head for seawater applications
- Choice of gear ratio to suit diesel engine or electric motor drive
- SAE 1 adaptor housing for flange mounting the pump to a diesel engine flywheel housing or electric motor
- Unloader valves
- Pressure adjusting valves (manual or actuated)
- Selector / Diverter valves (manual or actuated)
- Bare shaft pump only or complete unit build
- ATEX compliant (ξ_x)



HPS3000 as standard foot mounted version

HPS3000 High Pressure Triplex Pump



High & Ultra High Pressure Technology

Plunger Diameter mm	Gear ratio Input Speed (rpm)		Pump	Power Required		Nominal Flowrate			Max Pressure		
	1500	1800 1 800	2050	Speed rpm	kW		lpm	igpm	usgpm	bar	psi
	5.13			292	191	216	62	13.6	16.4		
30		5.13		351	193	259	74	16.4	19.7	1400	20,300
	4.11			365	201	270	77	17.0	20.5		
			5.13	400	220	295	85	18.6	22.5		
	5.13			292	180	241	84	18.6	22.4		
35		5.13		351	216	290	101	22.3	26.8	1150	16,675
	4.11			365	225	301	105	23.2	27.9		
	5.13			292	185	248	99	21.9	26.4		
38		5.13		351	222	297	119	26.3	31.6	1000	14,500
	4.11			365	231	309	124	27.3	32.9		
						alua		alua			
lia	5.13			292	184	247	110	24.2	29.2		12.050
40	lux	5.13		351	221	296	132	29.1	35.0	900	13,050
	4.11			365	230	308	138	30.3	36.5		
	5.13			292	181	243	140	30.7	37.0		
45	5.15	5.13		351	218	292	140	36.8	44,4	700	10,150
45	4.11	5.15		365	226	303	174	38.3	44.4	700	10,150
	4.11			202	EEO	303	1/4	56.5	40.E		
	5.13			292	182	244	172	37.9	45.6		
50		5.13		351	219	293	207	45.5	54.8	570	8,265
	4.11			365	227	305	215	47.3	57.0		-,
	5.13			292	182	244	208	45.9	55.2		
55		5.13		351	218	293	250	55.0	66.3	470	6,815
	4.11			365	227	304	260	57.2	69.0		
	5.13			292	184	247	248	54.6	65.7		
60		5.13		351	221	296	298	65.5	78.9	400	5,800
	4.11			365	230	308	310	68.1	82.1		
	5.13			292	186	250	291	64.0	77.1		
65		5.13		351	224	300	349	76.8	92.6	345	5,003
	4.11			365	233	312	363	79.9	96.3		
	5.13			292	182	244	338	74.3	89.5		
70		5.13		351	218	292	405	89.1	107.4	290	4,205
	4.11			365	227	304	421	92.7	111.7		
	5.13			292	180	241	388	85.3	102.7		
75		5.13		351	216	289	465	102.3	123.3	250	3,625
	4.11			365	225	301	484	106.4	128.2		

Additional Notes. 1. Flow Additional Notes. 1. Flowrates indicated are swept volume & will reduce by approximately 5% at full pressur 2. Other gear ratios are available for specific applications, consult Hughes Pumps Ltd 3. Pump stroke 100mm

Hughes Pumps Limited

Spring Gardens, Washington, West Sussex, RH20 3BS UK

Tel: +44 (0) 1903 892358 **Fax:** +44(0) 1903 892062 **www.**hughes-pumps.co.uk **sales@**hughes-pumps.co.uk





In line with the Company's policy of research and development, alterations in design, dimensions and appearance are incorporated from time to time in order to or that important developments are included at the earliest opportunity. The Company, therefore, reserves the right to alter design, dimensions etc without notice.